Visual timetable How to use



The pack is split into 4 sections:



Feelings

The feelings cards can be used by young people who are unable, or not confident to tell you how they feel so that they can ask for support or explain their behaviour. They can be kept where the girls can access them and handed to the leader as needed.

Meeting structure



These cards can be used to show girls what is happening now, next and later in the meeting. Attach them to the wall, or a visible surface, and place the programme or special event cards underneath so girls can see the structure of the meeting. Cards, like 'stop' can be shown to girls as needed during a meeting or placed with programme cards to give more information.



Programme

The programme cards show girls what they will be doing during a unit meeting. There are general cards, such as activity, and more guiding specific cards. Place these under the meeting structure cards to show when during meetings things will be happening.

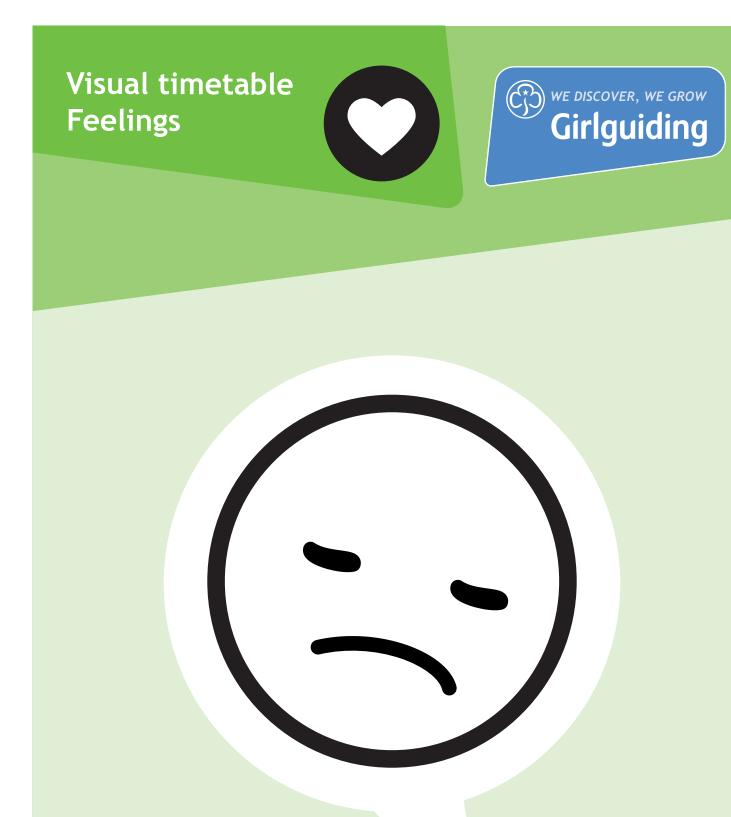


Special events


These cards are designed to show girls about special events that happen in guiding, such as residentials, World Thinking Day or Promise ceremonies. They contain a picture that can help explain an event and show girls what to expect.

The visual timetable pack can be used with our communication passports, which help young members with autism and learning disabilities to tell you all about themselves. The passports can be downloaded on our website - go to Girlguiding.org.uk and search 'communication passports'.





l am sad




Visual timetable Feelings







I am excited



Visual timetable Feelings

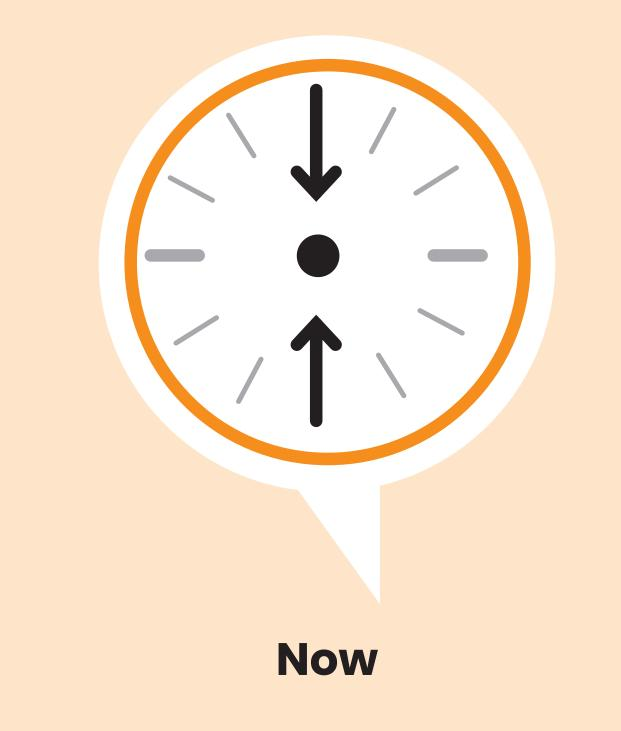


(C) we discover, we grow Girlguiding

I have a question







Visual timetable Meeting structure

















Visual timetable Meeting structure





Small group

Large group



Visual timetable Meeting structure



Visual timetable Meeting structure






Individual


























Tidy up

Visual timetable Meeting structure





Home time








Toilet break







Washing hands






we discover, we grow



Art and craft









we discover, we grow **Girlguiding**



Activity



we discover, we grow

Girlguiding



Badge work












Performance













Circle time

























Second













Baden Powell activity



we discover, we grow


Girlguiding

Promise ceremony
















Sleepover



(G) we discover, we grow Girlguiding











we discover, we grow

Girlguiding



World Thinking Day